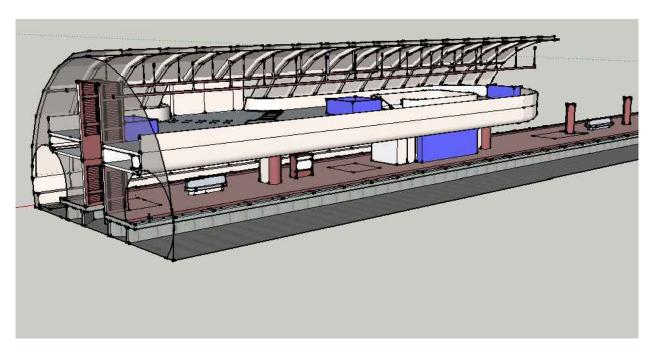
A09 Bethesda Station Photographic Survey



FQ15093 2.1.6 A09 Bethesda Station New South Mezzanine Design-Build

South AC Power Room



A09 South AC Room West Wall



A09 South AC Room West Wall Ceiling



A09 South AC Room North Wall



A09 South AC Room North West Corner



A09 South AC Room North East Corner



A09 South AC Room Ceiling Facing South



A09 South AC Room East Wall




A09 South AC Room East Wall



A09 South AC Room Ceiling facing North



A09 South AC Room South Wall



A09 South AC Room South Wall

Mezzanine Level South Mechanical Area



A09 Mezzanine Level South Mechanical Area East Wall at Doorway



A09 Mezzanine Level South Mechanical Area South Wall



A09 Mezzanine Level South Mechanical Area Removable Floor Panels



A09 Mezzanine Level South Mechanical Area West Wall



A09 Mezzanine Level South Mechanical Area North Wall



A09 Mezzanine Level South Mechanical Area North Wall



A09 Mezzanine Level South Mechanical Area East Wall



A09 Mezzanine Level South Mechanical Area East Wall



A09 Mezzanine Level South Mechanical Area East Wall




A09 Mezzanine Level South Mechanical Area South Wall



A09 Mezzanine Level South Mechanical Area South Wall

South Vent Shaft



A09 South Vent Shaft Looking from ~Platform Center line



A09 South Vent Shaft Looking towards IB track



A09 South Vent Shaft Looking towards IB track



A09 South Vent Shaft Ceiling Looking towards IB track

South Communication Room



A09 South Communications room on Mezzanine Level

Vault Above Station Arch



Vault above station arch at south end



Vault above station arch at south end



Vault above station arch at south end